

#### GREATER NEW ORLEANS EXPRESSWAY COMMISSION

P.O. BOX 7656, METAIRIE LOUISIANA 70010 TELEPHONE 504-835-3118 \* FAX 504-835-2518 www.thecauseway.us

#### Questions and Responses:

- 1. Are courier services contracted directly between GNOEC and a courier or are the courier services to be included as part of the Banking Service RFP? Currently, GNOEC is contracted directly with a courier service. If the bank offers courier service, please include as a separate line item when listing fees.
- 2. Can you provide an Analysis Statement that accurately reflects the typical account balance(s), activity levels/volume of transactions as well as the banking service utilized? Attached is a copy of our October Analysis Statement.
- 3. In regards to "electronic payments and e-commerce capabilities", can you further describe what you are looking for her? GNOEC needs the ability to process ACH payments, wires, In regards to" and online transactions such as transfers.
- 4. In regards to "automatic wire transfer per bond indenture", can you describe what the expectation is here? Attached is Addendum with the Flow of Funds.
  - a. On the first day of each month, interest earned in our Operating and Maintenance and Huey P. Long Operating account needs to be wired to Bank of New York Revenue account.
  - b. Each Tuesday and the day before the last business day of each month, the collected balances in the following checking accounts are wired to Bank of New York Revenue account:
    - i. Merchant Services
    - ii. Merchant Services Toll Booths
    - iii. Commuter Sales
    - iv. North Shore Toll Revenue
- 5. In regards to "performance bond for contract amount", does that actually apple to this RFP or is that holdover language from a construction RFP? Please ignore performance bond language. It is holdover language from Construction RPF.
- 6. Can you please provide the number of accounts the GNOEC currently maintains at their current bank and the corresponding average balances maintained for collateral purposes? Please see attached Account Analysis
- 7. Please detail the average amount of deposits through the Armored Courier and the frequency of deposits. The average deposit is \$30,000 and the service is Monday through Friday (except certain holidays).
- 8. Does the RFP include Merchant Credit Card processing? No
- 9. Please provide a current Safekeeping statement with details of the securities owned by the GNOEC and the activity levels? No Safekeeping statement will be provided.

#### **ADDENDUM 1 – Accounts and Flow of Funds**

Please see below list of GNOEC accounts and flow of funds for the bond indenture. Banks will have to provide wire transfers for the flow of funds.

#### **GNOEC** will have 8 accounts:

#### **GNOEC Accounts:**

Operating and Maintenance
Payroll (Operating and Maintenance is sweep to cover payroll)
Huey P. Long Operating
Merchant Services
Merchant Services – Toll Booths
Commuter Sales
North Shore Toll Revenue
Causeway Police Asset Forfeiture

#### Flow of Funds for Bond Indenture:

- 1. On the first business day of each month, interest earned in the following checking accounts are wired to Bank of New York Revenue Account
  - a. Operating and Maintenance
  - b. Huey P. Long Operating
- 2. Each Tuesday and the day before the last business day of each month, the collected balances in the following checking accounts are wired to Revenue Account
  - a. Merchant Services
  - b. Merchant Services Toll Booths
  - c. Commuter Sales
  - d. North Shore Toll Revenue
- 3. On the 25<sup>th</sup> of each month, Bank of New York will transfer money from Revenue Account and Huey P. Long Trust Account to cover GNOEC expenses for
  - a. Operating and Maintenance
  - b. Huey P. Long Operating

JPMorgan Chase Bank, N.A.

Page 1 of 30 11/07/2022

31958 CAP 552 034 30822 - NN
GREATER N O EXPRESSWAY COMMISSION
REVENUE FUND COMMUTER SALES AND MISC ACT
PO BOX 7656
METAIRIE LA 70010-7656



JPMorgan Chase Bank, N.A.

Page 2 of 30

This Page intentionally Left Blank

JPMorgan Chase Bank, N.A.

Group Account:

Page 3 of 30

OCT 1 through OCT 31, 2022

GREATER NO EXPRESSWAY COMMISSION REVENUE FUND COMMUTER SALES AND MISC ACT PO BOX 7656 METAIRIE LA 70010-7656





JPMORGAN CHASE ROUTINELY EVALUATES CHANGES TO OUR COSTS AND PLANS FOR INVESTMENTS IN SECURITY AND PRODUCT CAPABILITIES. AS A RESULT, PRICING FOR SOME SERVICES ARE LIKELY TO CHANGE EFFECTIVE JANUARY 1, 2023. WE UNDERSTAND THAT PRICE INCREASES IMPACT YOUR BUSINESS AND WANT TO GIVE YOU ADVANCE NOTICE TO HELP YOUR PLANNING PROCESS. YOU MAY RECEIVE ADDITIONAL INFORMATION FROM YOUR RELATIONSHIP TEAM IN THE NEAR FUTURE.

#### Account Analysis Statement

Group Account:

**GROUP ACCOUNT** 

#### **Balance Analysis**

	This Period	Average Year To Date
Average Ledger Balance	2,523,396.82	2,450,672
Less Average Float	-2,719.43	-2,349
Average Collected Balance	2,520,677.39	2,448,323
Avg Positive Collected Balance	2,520,677.39	2,448,323
Less Reserve Requirement	0.00	0
Average Investable Balance	2,520,677.37	2,448,323
Bal Not Eligible -Erng Allow	-1,624,848.96	
Bal Eligible - Earnings Allow	895,828.41	
Less Balance Required	-801,377.82	-7,037,449
Excess(Deficit) Invest Bal	94,450.59	380,655
Net Collected Balance Position	94,450.59	380,655
Service Charge Calculation		
Earnings Credit Allowance		
Total Charge For Services		
Net Charge For Services		
Service Charge Amount		
Service Charges Will Be Debited From Account		



JPMorgan Chase Bank, N.A.

Group Account:

Page 4 of 30

#### **GREATER N O EXPRESSWAY COMMISSION**

OCT 1 through OCT 31, 2022

#### Service Analysis Number Of Charge For Service Units **Unit Price** Service **Balance Required Account Services** Account Maintenance 4 132,174.78 Acct Maint-Int 4 Cash Concentration Maintmaster 1 Cash Concentration Maint Sub 47,476.58 Debit Posted - Electronic 91 Credit Posted- Electronic 83 Statement Cycles 8 Post No Checks Maintenance 5 **Banking Center Services Branch Credits Posted** 22 4,709.67 Teller Line Cash Verification 261 Branch Order Currency Strap 3 Branch Order Processed Branch Deposit Adjustment **Vault Services** Vault Deposit 453 Vault Deposit Per \$1,000 876 Vault Dep Partial Or Mixed Bag 191 Vault Deposit Receipt Mailers 42 Vault Deposit Adjustment 10 **Depository Services** Credits Posted 452 Check Deposited-On Us 107 Check Deposited-Transit 353 345.37 **Disbursement Services** Check / Debit Posted 81 Chase Connect Pplus Ck Protect 2 Chase Connect Ck Protect Exptn 1 Wire - U.S. Electronic Fed Debit S/T 15 94,193.54 Fed Credit S/T 3 Repetitive Instruction Storage 6 Fed Transfer Fee 18 SOFTI Standard Calculation 15 62,795.69

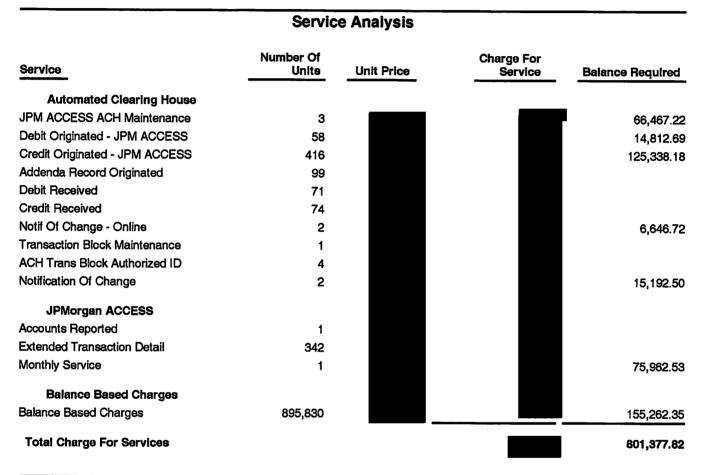
JPMorgan Chase Bank, N.A.

Group Account:

Page 5 of 30


#### **GREATER N O EXPRESSWAY COMMISSION**

OCT 1 through OCT 31, 2022













JPMorgan Chase Bank, N.A.

Page 6 of 30

This Page Intentionally Left Blank

JPMorgan Chase Bank, N.A.

Group Account:

Page 7 of 30

OCT 1 through OCT 31, 2022

Grouped

**GREATER NO EXPRESSWAY COMMISSION VISA-BANKCARD ACCT** PO BOX 7656 VISA-BANKCARD ACCT METAIRIE LA 70010-7656



JPMORGAN CHASE ROUTINELY EVALUATES CHANGES TO OUR COSTS AND PLANS FOR INVESTMENTS IN SECURITY AND PRODUCT CAPABILITIES. AS A RESULT, PRICING FOR SOME SERVICES ARE LIKELY TO CHANGE EFFECTIVE JANUARY 1, 2023. WE UNDERSTAND THAT PRICE INCREASES IMPACT YOUR BUSINESS AND WANT TO GIVE YOU ADVANCE NOTICE TO HELP YOUR PLANNING PROCESS. YOU MAY RECEIVE ADDITIONAL INFORMATION FROM YOUR RELATIONSHIP TEAM IN THE NEAR FUTURE.

# **Account Analysis Statement**

Account No:

DEMAND DEPOSIT ACCOUNT

	Balance Analysis	S	
		This Period	Average Year To Date
Average Ledger Balance		167,752.68	163,516
Less Average Float		0.00	0
Average Collected Balance	_	167,752.68	163,516
Avg Positive Collected Balance		167,752.68	163,516
Less Reserve Requirement		0.00	0
Average Investable Balance	_	167,752.68	163,516
Less Balance Required		-217,461.47	-726,543
Excess(Deficit) Invest Bal	_	-49,708.79	-563,027
Net Collected Balance Position		-49,708.79	-563,027
Service Charge Calculation			
Earnings Credit Allowance	Rate:		
Total Charge For Services			
Net Charge For Services	_		
Service Charge Amount			



JPMorgan Chase Bank, N.A.

Group Account:

Page 8 of 30

#### **GREATER N O EXPRESSWAY COMMISSION**

OCT 1 through OCT 31, 2022

Account No: DEMAND DEPOSIT ACCOUNT

Service Analysis				
Service	Number Of Units	Unit Price	Charge For Service	Balance Required
Account Services				
Account Maintenance	1			31,397.84
Debit Posted - Electronic	14			0.,007.07
Credit Posted- Electronic	60			
Statement Cycles	1			
Post No Checks Maintenance	1			
Wire - U.S.				
Electronic Fed Debit S/T	5			94,193.54
Repetitive Instruction Storage	2			0 1, 100.04
Fed Transfer Fee	5			
SOFTI Standard Calculation	5			62,795.69
Automated Clearing House				
Debit Received	9			
Credit Received	60			
Balance Based Charges				
Balance Based Charges	167,752			29,074.40
Total Charge For Services				217,461.47

JPMorgan Chase Bank, N.A.

Group Account:

Page 9 of 30

OCT 1 through OCT 31, 2022

Grouped

GREATER NEW ORLEANS EXPRESSWAY COMMISSION HUEY P LONG OPERATING ACCOUNT PO BOX 7656 METAIRIE LA 70010-7656

JPMORGAN CHASE ROUTINELY EVALUATES CHANGES TO OUR COSTS AND PLANS FOR INVESTMENTS IN SECURITY AND PRODUCT CAPABILITIES. AS A RESULT, PRICING FOR SOME SERVICES ARE LIKELY TO CHANGE EFFECTIVE JANUARY 1, 2023. WE UNDERSTAND THAT PRICE INCREASES IMPACT YOUR BUSINESS AND WANT TO GIVE YOU ADVANCE NOTICE TO HELP YOUR PLANNING PROCESS. YOU MAY RECEIVE ADDITIONAL INFORMATION FROM YOUR RELATIONSHIP TEAM IN THE NEAR FUTURE.

# Account Analysis Statement

Account No:

DEMAND DEPOSIT ACCOUNT

## **Balance Analysis**

	, 5.15	
	This Period	Average Year To Date
Average Ledger Balance	185,290.59	168,652
Less Average Float	0.00	0
Average Collected Balance	185,290.59	168,652
Avg Positive Collected Balance	185,290.59	168,652
Less Reserve Requirement	0.00	0
Average Investable Balance	185,290.59	168,652
Bal Not Eligible -Emg Allow	-185,290.59	
Bal Eligible - Earnings Allow	0.00	
Excess(Deficit) Invest Bal	0.00	0
Net Collected Balance Position	0.00	0
Service Charge Calculation		
Earnings Credit Allowance		
Total Charge For Services		
Net Charge For Services		
Service Charge Amount		



<b>JPMorgan</b>	Chase	Bank.	N.A
-----------------	-------	-------	-----

Group Account:

Page 10 of 30

# **GREATER NEW ORLEANS EXPRESSWAY**

OCT 1 through OCT 31, 2022

Account No: DEMAND DEPOSIT ACCOUNT

Service Analysis				
Service	Number Of Units	Unit Price	Charge For Service	Balance Required
Account Services				
Acct Maint-Int	1			
Debit Posted - Electronic	7			
Credit Posted- Electronic	4			
Statement Cycles	1			
Disbursement Services				
Check / Debit Posted	9			
Chase Connect Pplus Ck Protect	1			
Chase Connect Ck Protect Exptn	1			
Wire - U.S.				
Fed Credit S/T	1			
Fed Transfer Fee	1			
Automated Clearing House				
JPM ACCESS ACH Maintenance	1			
Debit Originated - JPM ACCESS	6			
Credit Originated - JPM ACCESS	8			
Addenda Record Originated	10			
Debit Received	6			
Credit Received	3			
Total Charge For Services				0.00

JPMorgan Chase Bank, N.A.

**Group Account:** 

Page 11 of 30

OCT 1 through OCT 31, 2022

Grouped

GREATER NEW ORLEANS EXPRESSWAY COMMISSION OPERATIONS & MAINTENANCE PO BOX 7656 METAIRIE LA 70010-7656

JPMORGAN CHASE ROUTINELY EVALUATES CHANGES TO OUR COSTS AND PLANS FOR INVESTMENTS IN SECURITY AND PRODUCT CAPABILITIES. AS A RESULT, PRICING FOR SOME SERVICES ARE LIKELY TO CHANGE EFFECTIVE JANUARY 1, 2023. WE UNDERSTAND THAT PRICE INCREASES IMPACT YOUR BUSINESS AND WANT TO GIVE YOU ADVANCE NOTICE TO HELP YOUR PLANNING PROCESS. YOU MAY RECEIVE ADDITIONAL INFORMATION FROM YOUR RELATIONSHIP TEAM IN THE NEAR FUTURE.

# **Account Analysis Statement**

Account No:

DEMAND DEPOSIT ACCOUNT

#### **Balance Analysis**

	This Period	Average Year To Date
Average Ledger Balance	1,248,410.84	1,202,556
Less Average Float	-1,754.35	-1,285
Average Collected Balance	1,246,656.49	1,201,272
Avg Positive Collected Balance	1,246,656.49	1,201,272
Less Reserve Requirement	0.00	0
Average Investable Balance	1,246,656.49	1,201,272
Bal Not Eligible -Emg Allow	-1,246,656.49	
Bal Eligible - Earnings Allow	0.00	
Excess(Deficit) Invest Bal	0.00	0
Net Collected Balance Position	0.00	0
Service Charge Calculation		
Earnings Credit Allowance		
Total Charge For Services		
Net Charge For Services		
Service Charge Amount		



JPMorgan Chase Bank, N.A.

Group Account:

Page 12 of 30

#### **GREATER NEW ORLEANS EXPRESSWAY**

OCT 1 through OCT 31, 2022

Account No:

DEMAND DEPOSIT ACCOUNT

# **Service Analysis**

Service	Number Of Units	Unit Price	Charge For Service	Balance Required
Account Services				
Acct Maint-Int	1			
Cash Concentration Maintmaster	1			
Debit Posted - Electronic	23			
Credit Posted- Electronic	8			
Statement Cycles	1			
Banking Center Services				
Branch Credits Posted	9			
Depository Services				
Check Deposited-On Us	4			
Check Deposited-Transit	12			
Disbursement Services				
Check / Debit Posted	72			
Chase Connect Pplus Ck Protect	1			
Wire - U.S.				
Fed Credit S/T	2			
ed Transfer Fee	2			
Automated Clearing House				
PM ACCESS ACH Maintenance	1			
Pebit Originated - JPM ACCESS	13			
Credit Originated - JPM ACCESS	78			
Addenda Record Originated	78			
Debit Received	19			
Predit Received	5			
ransaction Block Maintenance	1			
ACH Trans Block Authorized ID	4			
Total Charge For Services				0.0

JPMorgan Chase Bank, N.A.

Group Account:

Page 13 of 30

OCT 1 through OCT 31, 2022

Grouped

GREATER NEW ORLEANS EXPRESSWAY COMMISSION PAYROLL PO BOX 7656 METAIRIE LA 70010-7656

JPMORGAN CHASE ROUTINELY EVALUATES CHANGES TO OUR COSTS AND PLANS FOR INVESTMENTS IN SECURITY AND PRODUCT CAPABILITIES. AS A RESULT, PRICING FOR SOME SERVICES ARE LIKELY TO CHANGE EFFECTIVE JANUARY 1, 2023. WE UNDERSTAND THAT PRICE INCREASES IMPACT YOUR BUSINESS AND WANT TO GIVE YOU ADVANCE NOTICE TO HELP YOUR PLANNING PROCESS. YOU MAY RECEIVE ADDITIONAL INFORMATION FROM YOUR RELATIONSHIP TEAM IN THE NEAR FUTURE.

# **Account Analysis Statement**

Account No:

DEMAND DEPOSIT ACCOUNT

#### **Balance Analysis**

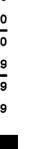
	This Period	Average Year To Date
Average Ledger Balance	0.00	
Less Average Float	0.00	0
Average Collected Balance	0.00	0
Avg Positive Collected Balance	0.00	0
Less Reserve Requirement	0.00	0
Average Investable Balance	0.00	0
Less Balance Required	-389,877.68	-5,687,789
Excess(Deficit) Invest Bal	-389,877.68	-5,687,789
Net Collected Balance Position	-389,877.68	-5,687,789

#### **Service Charge Calculation**

**Earnings Credit Allowance** 

**Total Charge For Services** 

Net Charge For Services





JPMorgan Chase Bank, N.A.

Group Account:

Page 14 of 30

#### **GREATER NEW ORLEANS EXPRESSWAY**

OCT 1 through OCT 31, 2022

Account No: DEMAND DEPOSIT ACCOUNT

Service Analysis				
Service	Number Of Units	Unit Price	Charge For Service	Balance Required
Account Services				
Account Maintenance	1			37,981.26
Cash Concentration Maint Sub	1			47,476.58
Debit Posted - Electronic	37			
Credit Posted- Electronic	11			
Statement Cycles	1			
Post No Checks Maintenance	1			
Automated Clearing House				
JPM ACCESS ACH Maintenance	1			66,467.22
Debit Originated - JPM ACCESS	39			14,812.69
Credit Originated - JPM ACCESS	330			125,338.18
Addenda Record Originated	11			.20,000110
Debit Received	37			
Credit Received	6			
Notif Of Change - Online	2			6,646.72
Notification Of Change	2			15,192.50
JPMorgan ACCESS				
Accounts Reported	1			
Extended Transaction Detail	342			
Monthly Service	1			75,962.53
Total Charge For Services				389,877.68

JPMorgan Chase Bank, N.A.

Group Account:

Page 15 of 30

OCT 1 through OCT 31, 2022

Grouped

GREATER N O EXPRESSWAY COMMISSION REVENUE FUND COMMUTER SALES AND MISC ACT PO BOX 7656 METAIRIE LA 70010-7656

JPMORGAN CHASE ROUTINELY EVALUATES CHANGES TO OUR COSTS AND PLANS FOR INVESTMENTS IN SECURITY AND PRODUCT CAPABILITIES. AS A RESULT, PRICING FOR SOME SERVICES ARE LIKELY TO CHANGE EFFECTIVE JANUARY 1, 2023. WE UNDERSTAND THAT PRICE INCREASES IMPACT YOUR BUSINESS AND WANT TO GIVE YOU ADVANCE NOTICE TO HELP YOUR PLANNING PROCESS. YOU MAY RECEIVE ADDITIONAL INFORMATION FROM YOUR RELATIONSHIP TEAM IN THE NEAR FUTURE.

# Account Analysis Statement

Account No:

**DEMAND DEPOSIT ACCOUNT** 

#### **Balance Analysis**

	This Period	Average Year To Date
Average Ledger Balance	28,172.49	27,224
Less Average Float	-961.85	-1,019
Average Collected Balance	27,210.64	26,205
Avg Positive Collected Balance	27,210.64	26,205
Less Reserve Requirement	0.00	0
Average investable Balance	27,210.64	26,205
Bal Not Eligible -Erng Allow	-27,210.64	
Bal Eligible - Earnings Allow	0.00	
Excess(Deficit) Invest Bal	0.00	0
Net Collected Balance Position	0.00	0

#### **Service Charge Calculation**

**Earnings Credit Allowance** 

**Total Charge For Services** 

Net Charge For Services





JPMorgan Chase Bank, N.A.

Group Account:

Page 16 of 30

#### **GREATER N O EXPRESSWAY COMMISSION**

OCT 1 through OCT 31, 2022

Account No: DEMAND DEPOSIT ACCOUNT

# Number Of Charge For Units Unit Price Service Balance Require

Service	Units	Unit Price	Service	Balance Required
Account Services				
Acct Maint-Int	1			
Debit Posted - Electronic	5			
Statement Cycles	1			
Post No Checks Maintenance	1			
Banking Center Services				
Branch Credits Posted	12			
Teller Line Cash Verification	261			
Branch Order Currency Strap	3			
Branch Order Processed	1			
Branch Deposit Adjustment	1			
Vault Services				
Vault Deposit	42			
Vault Deposit Per \$1,000	9			
Vault Deposit Receipt Mailers	42			
Depository Services				
Credits Posted	41			
Check Deposited-On Us	103			
Check Deposited-Transit	340			
Wire - U.S.				
Electronic Fed Debit S/T	5			
Repetitive Instruction Storage	2			
Fed Transfer Fee	5			
SOFTI Standard Calculation	5			
Total Charge For Services				0.00

**Service Analysis** 

JPMorgan Chase Bank, N.A.

Group Account:

Page 17 of 30

OCT 1 through OCT 31, 2022

Grouped

GREATER NEW ORLEANS EXPRESSWAY COMMISSION CAUSEWAY POLICE ASSETS FORFEITURE ACCT PO BOX 7656 METAIRIE LA 70010-7656

JPMORGAN CHASE ROUTINELY EVALUATES CHANGES TO OUR COSTS AND PLANS FOR INVESTMENTS IN SECURITY AND PRODUCT CAPABILITIES. AS A RESULT, PRICING FOR SOME SERVICES ARE LIKELY TO CHANGE EFFECTIVE JANUARY 1, 2023. WE UNDERSTAND THAT PRICE INCREASES IMPACT YOUR BUSINESS AND WANT TO GIVE YOU ADVANCE NOTICE TO HELP YOUR PLANNING PROCESS. YOU MAY RECEIVE ADDITIONAL INFORMATION FROM YOUR RELATIONSHIP TEAM IN THE NEAR FUTURE.

# **Account Analysis Statement**

Account No:

DEMAND DEPOSIT ACCOUNT

#### **Balance Analysis**

	This Period	Average Year To Date
Average Ledger Balance	28,078.96	26,869
Less Average Float	-3.23	-44
Average Collected Balance	28,075.73	26,824
Avg Positive Collected Balance	28,075.73	26,824
Less Reserve Requirement	0.00	0
Average Investable Balance	28,075.73	26,824
Less Balance Required	-41,319.54	-133,974
Excess(Deficit) Invest Bal	-13,243.81	-107,150
Net Collected Balance Position	-13,243.81	-107,150

#### Service Charge Calculation

Earnings Credit Allowance

**Total Charge For Services** 

Net Charge For Services





JPMorgan Chase Bank, N.A.

Group Account:

Page 18 of 30

#### **GREATER NEW ORLEANS EXPRESSWAY**

OCT 1 through OCT 31, 2022

Account No: DEMAND DEPOSIT ACCOUNT

# **Service Analysis**

Service	Number Of Units	Unit Price	Charge For Service	Balance Required
Account Services				
Account Maintenance	1			31,397.84
Statement Cycles	1			- 1,500 10 1
Banking Center Services				
Branch Credits Posted	1			4,709.67
Depository Services				
Check Deposited-Transit	1			345.37
Balance Based Charges				
Balance Based Charges	28,078			4,866.66
Total Charge For Services				41,319.54
				•

JPMorgan Chase Bank, N.A.

**Group Account:** 

Page 19 of 30

OCT 1 through OCT 31, 2022

Grouped

GREATER NO EXPRESSWAY COMMISSION CUSTOMER TOLL DEPOSIT ACCT PO BOX 7656 CUSTOMER TOLL DEPOSIT ACCT METAIRIE LA 70010-7656

JPMORGAN CHASE ROUTINELY EVALUATES CHANGES TO OUR COSTS AND PLANS FOR INVESTMENTS IN SECURITY AND PRODUCT CAPABILITIES. AS A RESULT, PRICING FOR SOME SERVICES ARE LIKELY TO CHANGE EFFECTIVE JANUARY 1, 2023. WE UNDERSTAND THAT PRICE INCREASES IMPACT YOUR BUSINESS AND WANT TO GIVE YOU ADVANCE NOTICE TO HELP YOUR PLANNING PROCESS. YOU MAY RECEIVE ADDITIONAL INFORMATION FROM YOUR RELATIONSHIP TEAM IN THE NEAR FUTURE.

# **Account Analysis Statement**

Account No:

DEMAND DEPOSIT ACCOUNT

#### **Balance Analysis**

	This Period	Average Year To Date
Average Ledger Balance	700,000.00	700,000
Less Average Float	0.00	0
Average Collected Balance	700,000.00	700,000
Avg Positive Collected Balance	700,000.00	700,000
Less Reserve Requirement	0.00	0
Average Investable Balance	700,000.00	700,000
Less Balance Required	-152,719.13	-489,142
Excess(Deficit) Invest Bal	547,280.87	210,858
Net Collected Balance Position	547,280.87	210,858

#### Service Charge Calculation

**Earnings Credit Allowance** 

**Total Charge For Services** 

Net Service Credit



JPMorgan Chase Bank, N.A.

**Account Services** 

Post No Checks Maintenance

**Total Charge For Services** 

**Balance Based Charges** 

**Account Maintenance** 

**Balance Based Charges** 

Statement Cycles

Group Account:

Page 20 of 30

#### **GREATER N O EXPRESSWAY COMMISSION**

OCT 1 through OCT 31, 2022

Account No:


Service

DEMAND DEPOSIT ACCOUNT

1

700,000

# Service Analysis Number Of Units Unit Price Charge For Service



JPMorgan Chase Bank, N.A.

Group Account:

Page 21 of 30

OCT 1 through OCT 31, 2022

Grouped

GREATER N O EXPRESSWAY COMMISSION NORTH SHORE PO BOX 7656 METAIRIE LA 70010-7656



JPMORGAN CHASE ROUTINELY EVALUATES CHANGES TO OUR COSTS AND PLANS FOR INVESTMENTS IN SECURITY AND PRODUCT CAPABILITIES. AS A RESULT, PRICING FOR SOME SERVICES ARE LIKELY TO CHANGE EFFECTIVE JANUARY 1, 2023. WE UNDERSTAND THAT PRICE INCREASES IMPACT YOUR BUSINESS AND WANT TO GIVE YOU ADVANCE NOTICE TO HELP YOUR PLANNING PROCESS. YOU MAY RECEIVE ADDITIONAL INFORMATION FROM YOUR RELATIONSHIP TEAM IN THE NEAR FUTURE.

# Account Analysis Statement

Account No:

DEMAND DEPOSIT ACCOUNT

#### **Balance Analysis**

	This Period	Average Year To Date
Average Ledger Balance	165,691.24	161,854
Less Average Float	0.00	-1
Average Collected Balance	165,691.24	161,853
Avg Positive Collected Balance	165,691.24	161,853
Less Reserve Requirement	0.00	0
Average Investable Balance	165,691.24	161,853
Bal Not Eligible -Erng Allow	-165,691.24	
Bal Eligible - Earnings Allow	0.00	
Excess(Deficit) Invest Bal	0.00	0
Net Collected Balance Position	0.00	0

#### Service Charge Calculation

Earnings Credit Allowance

Total Charge For Services

Net Charge For Services





JPMorgan Chase Bank, N.A.

Group Account:

Page 22 of 30

# **GREATER N O EXPRESSWAY COMMISSION**

OCT 1 through OCT 31, 2022

Account No: DEMAND DEPOSIT ACCOUNT

# Service Analysis

Service	Number Of Units	Unit Price	Charge For Service	Balance Required
Account Services				
Acct Maint-Int	1			
Debit Posted - Electronic	5			
Statement Cycles	1			
Post No Checks Maintenance	1			
Vault Services				
Vault Deposit	411			
Vault Deposit Per \$1,000	867			
Vault Dep Partial Or Mixed Bag	191			
Vault Deposit Adjustment	10			
Depository Services				
Credits Posted	411			
Wire - U.S.				
Electronic Fed Debit S/T	5			
Repetitive Instruction Storage	2			
Fed Transfer Fee	5			
SOFTI Standard Calculation	5			
Total Charge For Services				0.00

JPMorgan Chase Bank, N.A.

**Group Account:** 

Page 23 of 30

**GREATER N O EXPRESSWAY COMMISSION** 

OCT 1 through OCT 31, 2022

# **Adjustment Pages**

# **Financial Recap**

Billing Account: 1

Cycle Date

**SEP 2022** 

**Settlement** Date

09-30-2022

**Previous Net Charge for Services** 

**Adjusted Net Charge For Services**  Net Charge / Credit for Services **Adjusted Amount** 

**TOTAL** 

# **Historical Adjustment Summary**

**Group Account:** 

SEP 1 through SEP 30, 2022

Description	Rate Previously Reported	Balance Information Previously Reported	Rate Adjusted Reported	Balance Information Adjusted Reported
Average Ledger Balance		2,588,690.07		2,588,690.07
Less Average Float		-2,571.20		-2,571.20
Average Collected Balance		2,586,118.87		2,586,118.87
Avg Positive Collected Balance		2,586,118.87		2,586,118.87
Less Reserve Requirement		0.00		0.00
Average Investable Balance		2,586,118.85		2,586,118.85
Less Balance Required		-864,096.19		-858,872.63
Excess(Deficit) Invest Bal		1,722,022.66		1,727,246.22
Net Collected Balance Position		1,722,022.66		1,727,246.22
Earnings Credit Allowance				
Total Charge For Services				
Net Charge For Services				
Service Charge Amount				

#### ADJUSTED ACCOUNTS INCLUDED





JPMorgan Chase Bank, N.A.

Group Account:

Page 24 of 30

**GREATER N O EXPRESSWAY COMMISSION** 

OCT 1 through OCT 31, 2022

# **Adjustment Pages**

# **Historical Adjustment Summary**

Deposit Account: SEP 1 through SEP 30, 2022

Description	Rate Previously Reported	Balance Information Previously Reported	Rate Adjusted Reported	Balance Information Adjusted Reported
Average Ledger Balance		158,453.55		158,453.55
Less Average Float		0.00		0.00
Average Collected Balance		158,453.55		158,453.55
Avg Positive Collected Balance		158,453.55		158,453.55
Less Reserve Requirement	.000	0.00	.000	0.00
Average investable Balance		158,453.55		158,453.55
Less Balance Required		-222,130.87		-222,130.87
Excess(Deficit) Invest Bal		-63,677.32		-63,677.32
Net Collected Balance Position		-63,677.32		-63,677.32
Earnings Credit Allowance				
Total Charge For Services				
Net Charge For Services				

Deposit Account: SEP 1 through SEP 30, 2022

Description	Rate Previously Reported	Balance Information Previously Reported	Rate Adjusted Reported	Balance Information Adjusted Reported
Average Ledger Balance		1,393,429.32		1,393,429.32
Less Average Float		-1,603.63		-1,603.63
Average Collected Balance		1,391,825.69		1,391,825.69
Avg Positive Collected Balance		1,391,825.69		1,391,825.69
Less Reserve Requirement	.000	0.00	.000	0.00
Average Investable Balance		1,391,825.69		1,391,825.69
Excess(Deficit) Invest Bal		1,391,825.69		1,391,825.69
Net Collected Balance Position		1,391,825.69		1,391,825.69
Earnings Credit Allowance	.000			
Total Charge For Services				

JPMorgan Chase Bank, N.A.

Group Account:

Page 25 of 30

**GREATER N O EXPRESSWAY COMMISSION** 

OCT 1 through OCT 31, 2022

# **Adjustment Pages**

# **Historical Adjustment Summary**

Deposit Account: SEP 1 through SEP 30, 2022

Description	Rate Previously Reported	Balance Information Previously Reported	Rate Adjusted Reported	Balance Information Adjusted Reported
Net Charge For Services				
Service Charge Amount				

Deposit Account: SEP 1 through SEP 30, 2022

Description	Rate Previously Reported	Balance Information Previously Reported	Rate Adjusted Reported	Balance Information Adjusted Reported
Average Ledger Balance		27,307.80		27,307.80
Less Average Float		-950.90		-950.90
Average Collected Balance		26,356.90		26,356.90
Avg Positive Collected Balance		26,356.90		26,356.90
Less Reserve Requirement	.000	0.00	.000	0.00
Average Investable Balance		26,356.90		26,356.90
Excess(Deficit) Invest Bal		26,356.90		26,356.90
Net Collected Balance Position		26,356.90		26,356.90
Earnings Credit Allowance	.000			

**Total Charge For Services** 

Net Charge For Services

Service Charge Amount

Deposit Account:

Description	Rate Previously Reported	Balance Information Previously Reported	Rate Adjusted Reported	Balance Information Adjusted Reported
Average Ledger Balance		28,032.67		28,032.67
Less Average Float		-6.67		-6.67
Average Collected Balance		28,026.00		28,026.00
Avg Positive Collected Balance		28,026.00		28,026.00
Less Reserve Requirement	.000	0.00	.000	0.00
Average Investable Balance		28,026.00		28,026.00
Less Balance Required		-47,741.98		-42,518.42



JPMorgan Chase Bank, N.A.

Group Account:

Page 26 of 30

#### **GREATER N O EXPRESSWAY COMMISSION**

OCT 1 through OCT 31, 2022

# **Adjustment Pages**

# **Historical Adjustment Summary**

Deposit Account: SEP 1 through SEP 30, 2022

Description	Rate Previously Reported	Balance Information Previously Reported	Rate Adjusted Reported	Balance Information Adjusted Reported
Excess(Deficit) Invest Bal		-19,715.98		-14,492.42
Net Collected Balance Position		-19,715.98		-14,492.42
Earnings Credit Allowance				
Total Charge For Services				
Net Charge For Services				

Deposit Account: SEP 1 through SEP 30, 2022

Description	Rate Previously Reported	Balance Information Previously Reported	Rate Adjusted Reported	Balance Information Adjusted Reported
Average Ledger Balance		151,984.09		151,984.09
Less Average Float		-10.00		-10.00
Average Collected Balance		151,974.09		151,974.09
Avg Positive Collected Balance		151,974.09		151,974.09
Less Reserve Requirement	.000	0.00	.000	0.00
Average Investable Balance		151,974.09		151,974.09
Excess(Deficit) Invest Bal		151,974.09		151,974.09
Net Collected Balance Position		151,974.09		151,974.09
Earnings Credit Allowance				
Total Charge For Services				
Net Charge For Services				
Service Charge Amount				

JPMorgan Chase Bank, N.A.

**Group Account:** 



Page 27 of 30


**GREATER N O EXPRESSWAY COMMISSION** 

OCT 1 through OCT 31, 2022

# **Adjustment Pages**

# **Volume / Pricing Adjustment Detail**

**SEP 1 through SEP 30, 2022** 



Impact To Net Charge / Credit For Services Is

8524008-0243195814

JPMorgan Chase Bank, N.A.

Group Account:

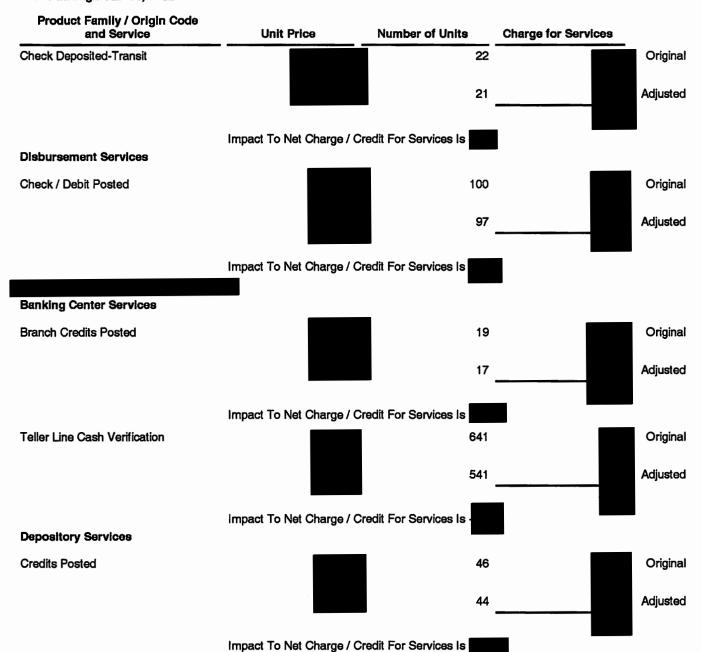
Page 28 of 30

**GREATER N O EXPRESSWAY COMMISSION** 

OCT 1 through OCT 31, 2022

# **Adjustment Pages**

#### **Volume / Pricing Adjustment Detail**



JPMorgan Chase Bank, N.A.

Group Account:



Page 29 of 30

**GREATER N O EXPRESSWAY COMMISSION** 

OCT 1 through OCT 31, 2022

# **Adjustment Pages**

# **Volume / Pricing Adjustment Detail**

Product Family / Origin Code and Service	Unit Price	Number of Units	Charge for Services			
Check Deposited-On Us		89		Original		
		83		Adjusted		
	Impact To Net Charge / Credit For Services Is					
Check Deposited-Transit		352		Original		
		336		Adjusted		
Impact To Net Charge / Credit For Services Is						
552 DDA 00000000000700345027 Banking Center Services						
Branch Credits Posted		2		Original		
		1		Adjusted		
Impact To Net Charge / Credit For Services Is						
Depository Services		_	_			
Check Deposited-Transit		2		Original		
		1		Adjusted		
	Impact To Net Charge / C	Credit For Services Is				



JPMorgan Chase Bank, N.A.

Group Account:

Page 30 of 30

**GREATER N O EXPRESSWAY COMMISSION** 

OCT 1 through OCT 31, 2022

# **Adjustment Pages**

# **Volume / Pricing Adjustment Detail**

